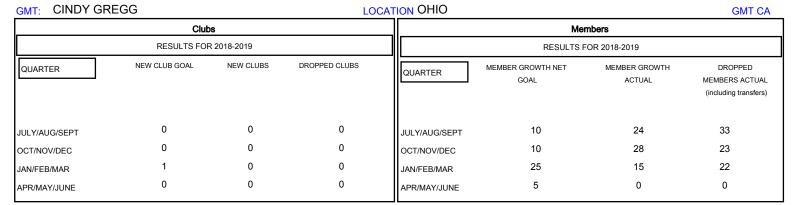
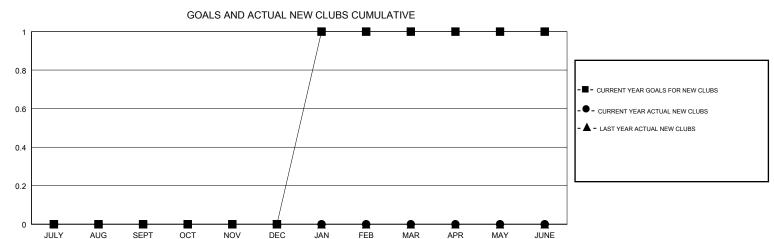


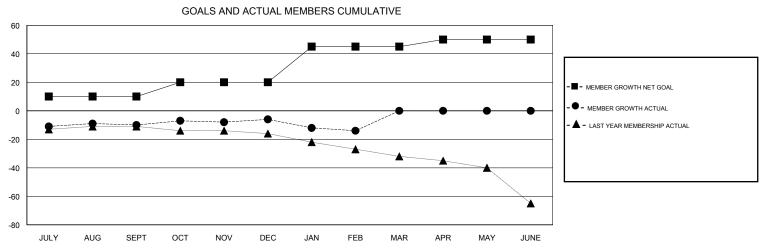
MONTHLY MEMBERSHIP PROGRESS REPORT

District 13 OH1

Results as of: 02/28/2019







DROPPED CLUBS: 0 DROPPED MEMBERS		27 CLUBS OF 58 ADDED 1 OR MORE NEW MEMBERS	GENDER DISTRIBUTION MALE 1,304 (79.17%) FEMALE 343 (20.83%) Women Percentage Fiscal Year Goal: 25%	
DECEASED	13	CLICK HERE FOR CUMULATIVE MEMBERSHIP DATA	TOTAL FAMILY UNIT MEMBERS	282
CLUB CANCELLED	0			444
OTHER	65		FAMILY MEMBERS PAYING HALF DUES	144
TOTAL	78			